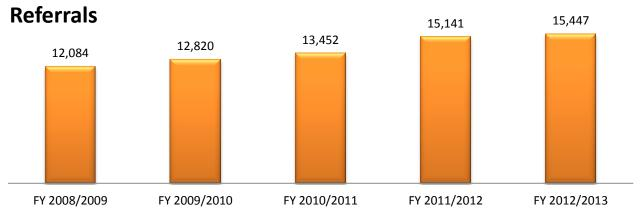
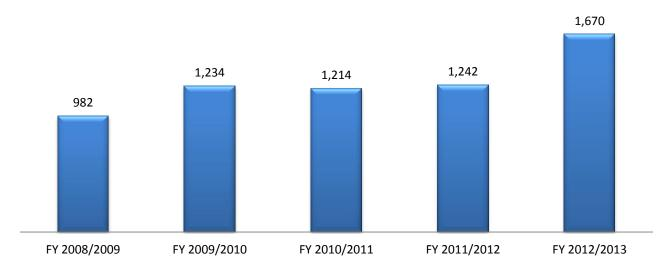
Suspected Fraud Referrals									
CASE TYPE	FY 10/11	FY 11/12	FY 12/13	% increase/ decrease					
Personal Injury Protection	6699	7748	7346	-5%					
Workers Compensation	1495	1388	1733	25%					
Vehicle	1008	1167	1390	19%					
Application	883	974	1227	26%					
Licensee	765	704	905	29%					
Homeowners	584	663	765	15%					
Healthcare	486	426	536	26%					
Commercial	404	451	411	-9%					
Banking and Securities	287	590	356	-40%					
Duplicate Entry	272	359	188	-48%					
Disability	81	180	142	-21%					
Arson for Profit	152	124	122	-2%					
Financial Investigation	94	109	79	-28%					
Non-Insurance Fraud	15	25	55	120%					
Other Agency Assistance	21	32	39	22%					
Life Insurance	35	37	33	-11%					
Identity Theft	20	37	30	-19%					
Unauthorized Entity	64	45	24	-47%					
Warranty	19	14	18	29%					
Information Only	22	28	15	-46%					
Marine	30	23	13	-43%					
Title Fraud	8	11	11	0%					
My Safe Florida Home	6	3	6	100%					
Bonds	1	2	0	-100%					



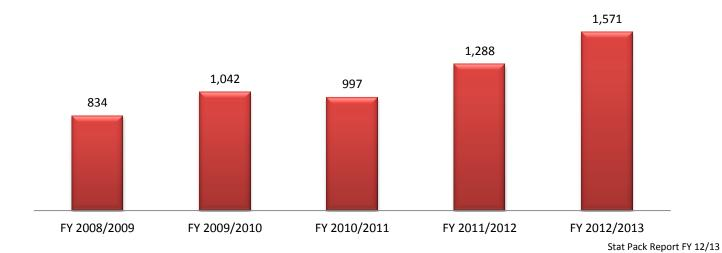
Presentations										
CASE TYPE	FY 10/11	FY 11/12	FY 12/13	% increase/ decrease						
Personal Injury Protection	429	526	802	52%						
Workers' Compensation	336	352	475	35%						
Licensee	103	50	86	72%						
Vehicle	56	42	58	38%						
Homeowners	44	41	50	22%						
Healthcare	50	73	39	-47%						
Disabilty	16	25	38	52%						
Application	48	29	34	17%						
Commercial	23	31	26	-16%						
Other Agency Assistance	4	12	16	33%						
Marine	3	3	15	400%						
Arson for Profit	5	4	10	150%						
Financial	25	14	7	-50%						
Banking and Securities	58	23	4	-83%						
Warranty	2	0	4	n/a						
Identity Theft	1	2	3	50%						
Life Insurance	7	3	2	-33%						
Title Fraud	2	7	1	-86%						
My Safe Florida Home	1	1	0	-100%						
Unauthorized Entity	2	4	0	-100%						

Presentations

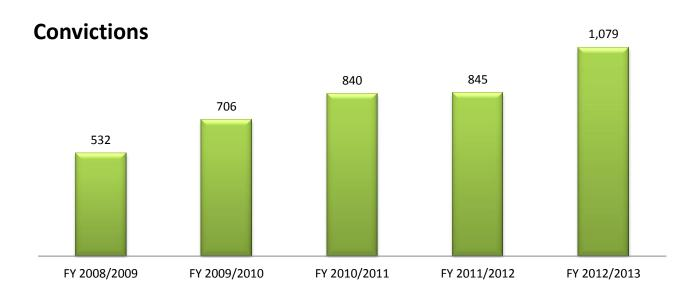


Arrests									
CASE TYPE	FY 10/11	FY 11/12	FY 12/13	% increase/ decrease					
Personal Injury Protection	352	496	651	31%					
Workers' Compensation	271	274	418	53%					
Licensee	70	151	141	-7%					
Vehicle	56	41	57	39%					
Other Agency Assist	26	40	56	40%					
Healthcare	38	60	43	-28%					
Homeowners	30	35	41	17%					
Disability	14	15	35	133%					
Application	40	28	34	21%					
Commercial	16	27	27	0%					
Banking and Securities	38	30	23	-23%					
Financial	29	10	14	40%					
Arson for Profit	3	5	11	120%					
Life Insurance	3	1	6	500%					
Marine	2	5	4	-20%					
Warranty	2	0	4						
Identity Theft	1	3	3	0%					
Title Fraud	3	5	2	-60%					
Unauthorized	1	2	1	-50%					
Bonds	0	0	0						
My Safe Florida Home	1	0	0						

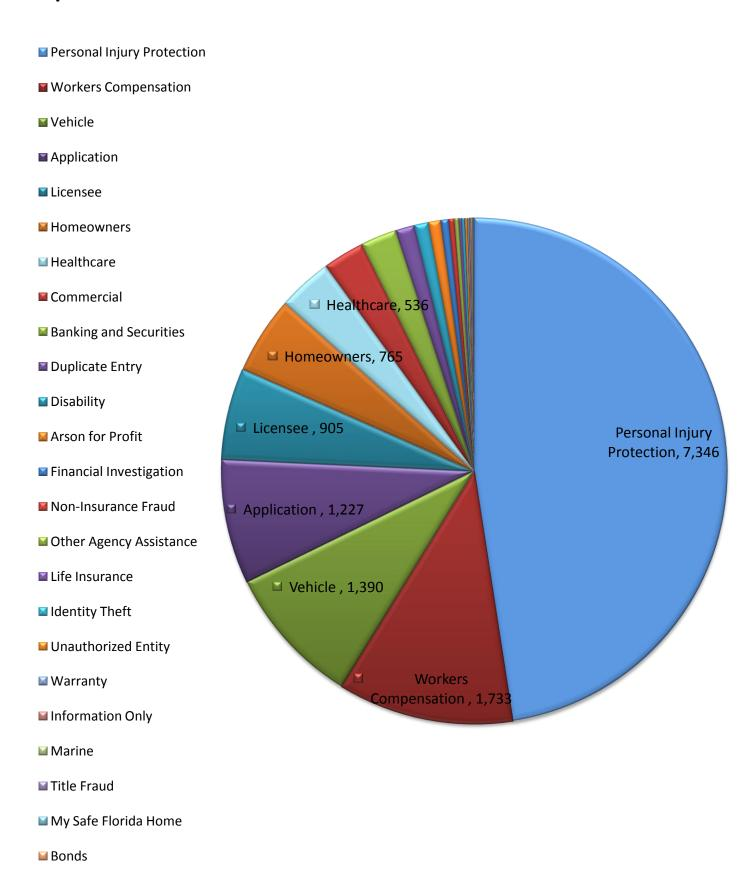
Arrests



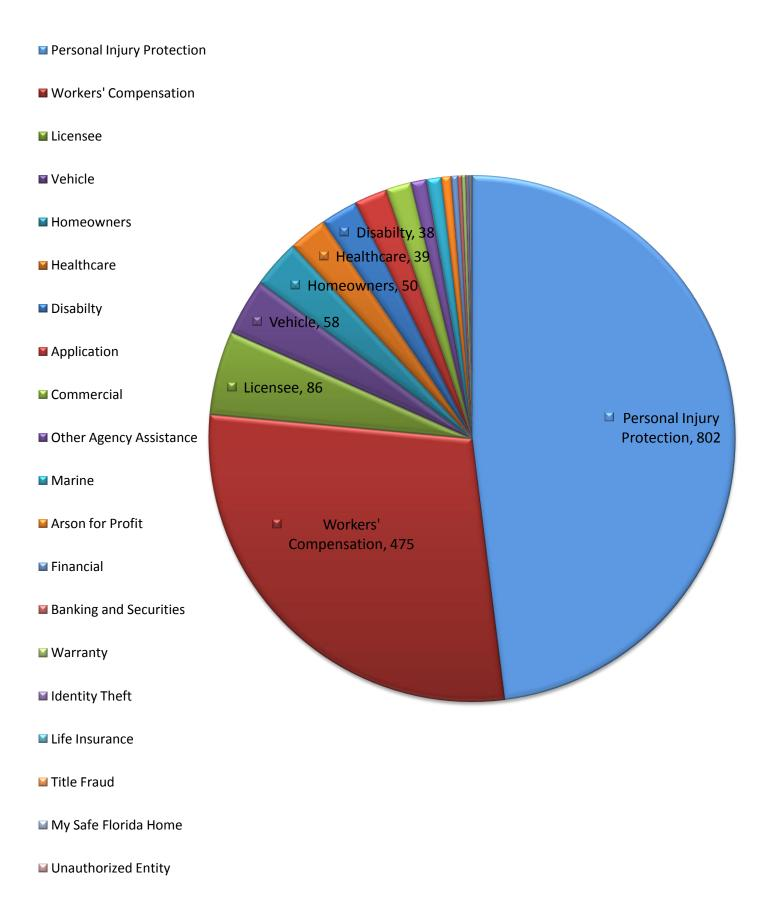
Convictions									
CASE TYPE	FY 10/11	FY 11/12	FY 12/13	% increase/ decrease					
Personal Injury Protection	295	355	442	25%					
Workers' Compensation	242	208	259	25%					
Licensee	49	55	138	151%					
Vehicle	73	32	44	38%					
Healthcare	27	33	43	30%					
Homeowners	34	27	26	-4%					
Disability	18	11	26	136%					
Commercial	17	12	25	108%					
Application	28	32	19	-41%					
Other Agency Assistance	4	17	18	6%					
Financial Investigation	19	9	13	44%					
Banking and Securities	8	37	6	-84%					
Life Insurance	4	1	5	400%					
Title	12	6	4	-33%					
Arson for Profit	5	3	4	33%					
Identity	5	1	3	200%					
Marine	0	3	2	-33%					
Unauthorized Entity	1	3	1	-67%					
Warranty	1	0	1						
Bonds	0	0	0						
My Safe Florida Home	1	0	0						



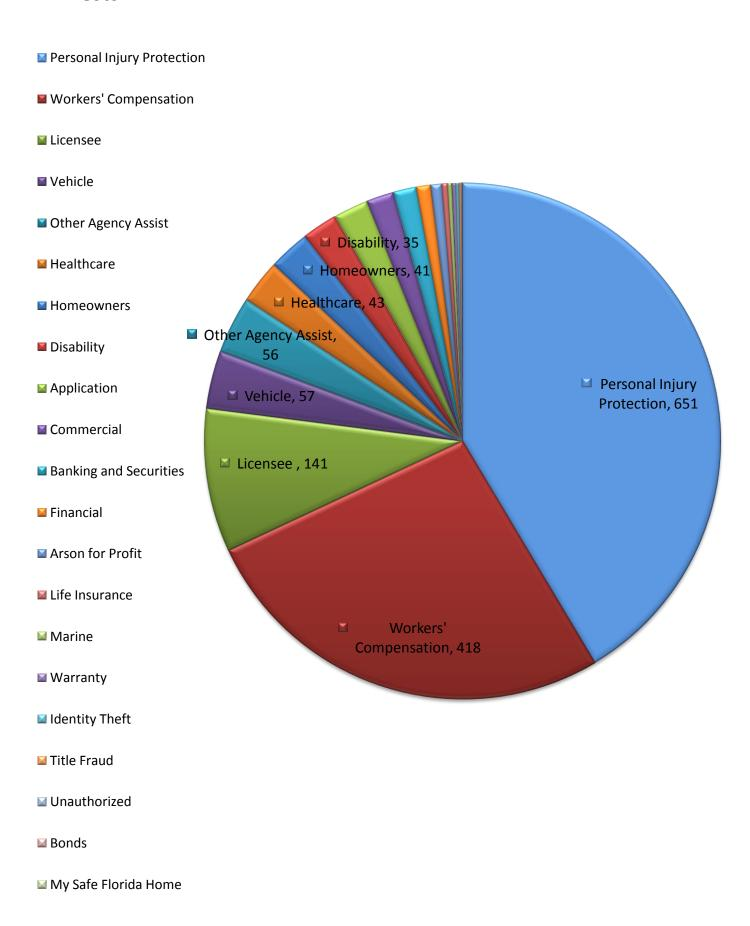
Suspected Fraud Referrals



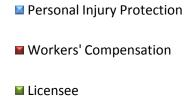
Presentations



Arrests



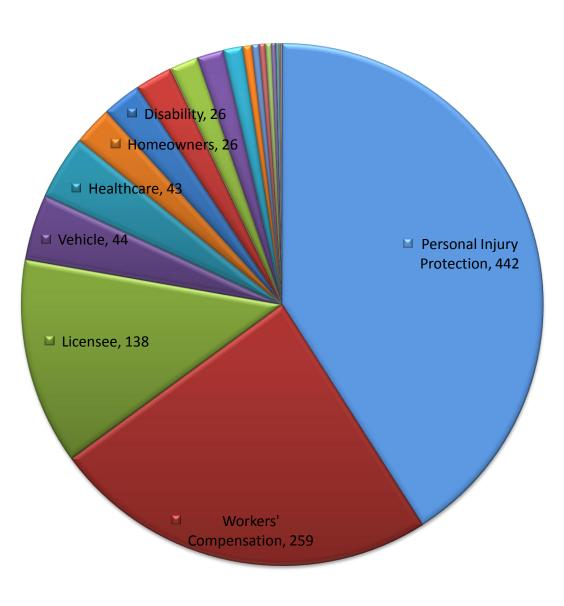
Convictions







- Homeowners
- Disability
- **■** Commercial
- Application
- Other Agency Assistance
- Financial Investigation
- Banking and Securities
- Life Insurance
- **■** Title
- Arson for Profit
- **■** Identity
- Marine
- Unauthorized Entity
- Warranty
- Bonds



STAT PACKFrom 7/1/2012 To 6/30/2013 11:59:59 PM

	Cases	Cases	Presented for		
Complaints	Opened	Closed	Prosecution	Arrest	Convictions
1	0	0	0	0	С
1	0	0	0	0	C
0.01%	0.00%	0.00%	0.00%	0.00%	0.00%
	Cases	Cases	Presented for		
Complaints	Opened	Closed	Prosecution	Arrest	Convictions
1	0	0	0	0	C
7	2	2	0	0	C
1	0	0	0	0	C
33	2	2	1	1	O
1	0	0	0	0	C
41	6	4	4	4	3
0	3	2	1	1	C
55	4	9	4	4	3
2	0	0	0	0	C
10	0	0	0	0	0
212	6	9	2	3	1
860	68	42	21	20	11
4	3	2	1	1	1
1227	94	72	34	34	19
7.94%	3.89%	3.41%	2.04%	2.16%	1.76%
	Cases	Cases	Presented for		
Complaints	Opened	Closed	Prosecution	Arrest	Convictions
4	2	2	1	2	C
30	4	9	5	5	3
87	8	2	4	4	1
1	0	0	0	0	C
122	14	13	10	11	4
0.79%	0.58%	0.62%	0.60%	0.70%	0.37%
	Cases	Cases	Presented for		
Complaints	Opened	Closed	Prosecution	Arrest	Convictions
	1 0.01% Complaints 1 7 1 33 1 41 0 55 2 10 212 860 4 1227 7.94% Complaints 4 30 87 1 122 0.79%	Complaints Opened 1 0 0.01% 0.00% Cases Complaints Opened 1 0 7 2 1 0 33 2 1 0 41 6 0 3 55 4 2 0 10 0 212 6 860 68 4 3 1227 94 7.94% 3.89% Complaints Opened 4 2 30 4 87 8 1 0 122 14 0.79% 0.58%	Complaints Opened Closed 1 0 0 0.01% 0.00% 0.00% Cases Cases Complaints Opened Closed 1 0 0 7 2 2 1 0 0 33 2 2 1 0 0 41 6 4 0 3 2 2 0 0 41 6 4 9 2 0 0 10 0 0 0 212 6 9 9 860 68 42 2 7.94% 3.89% 3.41% 2 3 2 2 30 4 9 3 4 2 2 3 30 4 9 3 87 8	Complaints Opened Closed Prosecution 1 0 0 0 0.01% 0.00% 0.00% 0.00% Cases Cases Presented for Complaints Opened Closed Prosecution 1 0 0 0 1 0 0 0 1 0 0 0 33 2 2 1 1 0 0 0 41 6 4 4 4 6 4 4 4 0 3 2 1 4 2 0 0 0 212 6 9 2 3 860 68 42 21 3 4 3 2 1 3 7.94% 3.89% 3.41% 2.04% 87 8 2 Prosecution Complaints </td <td>Complaints Opened Closed Prosecution Arrest 1 0 0 0 0 0.01% 0.00% 0.00% 0.00% 0.00% Cases Cases Presented for Prosecution Arrest 1 0 0 0 0 1 0 0 0 0 1 0 0 0 0 33 2 2 1 1 1 0 0 0 0 41 6 4 4 4 4 0 3 2 1 1 55 4 9 4 4 2 0 0 0 0 212 6 9 2 3 860 68 42 21 2 4 3 2 1 1 1227 94 72 34</td>	Complaints Opened Closed Prosecution Arrest 1 0 0 0 0 0.01% 0.00% 0.00% 0.00% 0.00% Cases Cases Presented for Prosecution Arrest 1 0 0 0 0 1 0 0 0 0 1 0 0 0 0 33 2 2 1 1 1 0 0 0 0 41 6 4 4 4 4 0 3 2 1 1 55 4 9 4 4 2 0 0 0 0 212 6 9 2 3 860 68 42 21 2 4 3 2 1 1 1227 94 72 34

	2	0	0	0	0	0
	0.01%	0.00%	0.00%	0.00%	0.00%	0.00%
BANKING AND SECURITIES		Cases	Cases	Presented for		
Type of Case	Complaints	Opened	Closed	Prosecution	Arrest	Convictions
BANK FRAUD	1	0	0	0	0	0
FINANCE FRAUD	15	10	1	0	18	0
MORTGAGE FRAUD	337	3	13	4	5	6
SECURITIES FRAUD	3	0	0	0	0	0
	356	13	14	4	23	6
	2.30%	0.54%	0.66%	0.24%	1.46%	0.56%
COMMERCIAL		Cases	Cases	Presented for		
Type of Case	Complaints	Opened	Closed	Prosecution	Arrest	Convictions
AGRICULTURE/LIVESTOCK	1	0	0	0	0	0
FICTITIOUS CERTIFICATE OF INS	18	7	3	7	5	4
FICTITIOUS CLAIM OR DAMAGE	54	6	11	2	3	2
FICTITIOUS LIABILITY CLAIM	99	4	7	1	2	3
INFLATED CLAIM	30	5	3	1	3	1
SLIP & FALL	209	18	26	15	14	15
	411	40	50	26	27	25
	2.66%	1.65%	2.37%	1.56%	1.72%	2.32%
DISABILITY FRAUD		Cases	Cases	Presented for		
Type of Case	Complaints	Opened	Closed	Prosecution	Arrest	Convictions
FICTITIOUS CLAIM	107	33	29	34	31	23
WORKING WHILE COLLECTING	35	8	12	4	4	3
	142	41	41	38	35	26
	0.92%	1.69%	1.94%	2.28%	2.23%	2.41%
DUPLICATE ENTRIES		Cases	Cases	Presented for		
Type of Case	Complaints	Opened	Closed	Prosecution	Arrest	Convictions
DUPLICATE	188	0	0	0	0	0
	188	0	0	0	0	0
	1.22%	0.00%	0.00%	0.00%	0.00%	0.00%
FINANCIAL INVESTIGATION		Cases	Cases	Presented for		
Type of Case	Complaints	Opened	Closed	Prosecution	Arrest	Convictions
FINANCIAL	79	19	32	7	13	12
MORTGAGE FRAUD	0	0	1	0	1	1

Stat Pack Report FY 12/13

	79	19	33	7	14	13
	0.51%	0.79%	1.56%	0.42%	0.89%	1.20%
HEALTHCARE		Cases	Cases	Presented for		
Type of Case	Complaints	Opened	Closed	Prosecution	Arrest	Convictions
BY PATIENT	74	29	37	33	33	35
BY PROVIDER	293	13	22	4	6	5
DENTAL HEALTHCARE FRAUD	73	4	6	0	0	0
DENTAL HEALTHCARE FRD BY CLAIMANT	3	1	0	0	0	0
DISABILITY	8	0	2	1	1	1
EMPLOYER POCKETING PREMIUMS	15	0	2	0	0	0
FICTITIOUS INSURANCE CARD	0	0	2	1	1	0
FICTITIOUS PROVIDER	10	1	2	0	0	0
OTHER MEDICAL PROVIDER	16	1	2	0	0	0
PATIENT BROKERING	1	1	1	0	0	1
PRESCRIPTION FRAUD	36	6	10	0	2	1
SERVICES BY UNLICENSED PERSON	7	2	1	0	0	0
	536	58	87	39	43	43
	3.47%	2.40%	4.12%	2.34%	2.74%	3.99%
HOMEOWNERS		Cases	Cases	Presented for		
Type of Case	Complaints	Opened	Closed	Prosecution	Arrest	Convictions
COOKING/KITCHEN FIRE	1	1	1	0	0	0
FICTITIOUS CLAIM OR DAMAGE	324	67	57	28	25	16
FICTITIOUS LIABILITY CLAIM	12	1	2	0	0	0
FORGERY BY HOMEOWNER	18	6	4	6	5	1
FORGERY BY OTHER	3	0	0	0	0	0
FORGERY BY PUBLIC ADJUSTER	8	2	1	0	0	0
INFLATED CLAIM	295	33	28	12	8	7
PLUMBING/TRENCHING	46	5	0	1	1	0
SINKHOLE	22	1	5	3	2	2
WATER EXTRACTION	36	2	2	0	0	0
	765	118	100	50	41	26
	4.95%	4.88%	4.73%	2.99%	2.61%	2.41%
IDENTITY THEFT		Cases	Cases	Presented for		
Type of Case	Complaints	Opened	Closed	Prosecution Stat Pack	Arrest Report FY 12	Convictions 2/13

BY ENTITY	1	0	0	0	0	0
BY PERSON	29	4	4	3	3	3
	30	4	4	3	3	3
	0.19%	0.17%	0.19%	0.18%	0.19%	0.28%
INFORMATION ONLY		Cases	Cases	Presented for		
Type of Case	Complaints	Opened	Closed	Prosecution	Arrest	Convictions
INFORMATION	0	1	0	0	0	0
INFORMATION ONLY	15	0	0	0	0	0
	15	1	0	0	0	0
	0.10%	0.04%	0.00%	0.00%	0.00%	0.00%
LICENSEE FRAUD		Cases	Cases	Presented for		
Type of Case	Complaints	Opened	Closed	Prosecution	Arrest	Convictions
ADJUSTER	9	0	5	11	12	10
ADJUSTER-BROKEN PIPE	6	0	0	0	0	0
ADJUSTER-BROKEN TILE	2	0	0	0	0	0
AGENCY	65	3	5	1	1	1
AGENT	265	74	67	35	30	18
ANNUITY	12	2	6	1	1	4
BAIL BOND AGENT	32	14	12	12	11	1
CARRIER	105	1	2	0	0	2
FICTITIOUS CLAIM OR DAMAGE	1	0	0	0	0	0
HEALTH MAINTENANCE ORG	1	0	0	0	0	0
Public Adjuster	119	21	18	7	5	7
PUBLIC ADJUSTER/SINKHOLE	1	0	1	0	0	0
PUBLIC ADJUSTER-BROKEN PIPE	17	0	0	0	0	0
PUBLIC ADJUSTER-BROKEN TILE	8	0	0	0	0	0
PUBLIC ADJUSTER-KITCHEN FIRE	2	0	0	0	0	0
SERVICE WARRANTY COMPANY	2	1	0	0	0	0
THIRD PARTY ADMINISTRATOR	0	0	1	0	0	0
TITLE INSURANCE	8	3	6	4	4	4
UNLICENSED AGENT OR ADJUSTER	222	30	25	14	11	8
UNLICENSED CONTRACTOR	25	9	4	1	66	83
VIATICAL BROKER	1	0	0	0	0	0
VIATICAL PROVIDER	2	0	0	0	0	0
	905	158	152	86	141	138

	5.86%	6.53%	7.20%	5.15%	8.98%	12.79%
LIFE INSURANCE FRAUD		Cases	Cases	Presented for		
Type of Case	Complaints	Opened	Closed	Prosecution	Arrest	Convictions
BENEFICIARY FORGERY	24	4	6	0	3	3
CREDIT LIFE	2	1	1	1	1	1
LIFE AND ANNUITIES	1	0	0	0	0	0
MURDER FOR PROFIT	1	1	1	0	0	0
QUESTIONABLE DEATH	5	2	0	1	2	1
	33	8	8	2	6	5
	0.21%	0.33%	0.38%	0.12%	0.38%	0.46%
MARINE FRAUD		Cases	Cases	Presented for		
Type of Case	Complaints	Opened	Closed	Prosecution	Arrest	Convictions
FICTITIOUS CLAIM	9	4	2	13	2	2
INFLATED CLAIM	4	4	1	2	2	0
	13	8	3	15	4	2
	0.08%	0.33%	0.14%	0.90%	0.25%	0.19%
MY SAFE FLORIDA HOME		Cases	Cases	Presented for		
Type of Case	Complaints	Opened	Closed	Prosecution	Arrest	Convictions
CONTRACTOR	2	1	1	0	0	0
HOME INSPECTOR	3	1	1	0	0	0
HOMEOWNER WIND RESISTANT IMPROVEMENTS	1	0	0	0	0	0
	6	2	2	0	0	0
	0.04%	0.08%	0.09%	0.00%	0.00%	0.00%
NON-INSURANCE FRAUD		Cases	Cases	Presented for		
Type of Case	Complaints	Opened	Closed	Prosecution	Arrest	Convictions
INTRA-AGENCY RESPONSE LETTER	0	1	1	0	0	0
NO ACTION	55	0	0	0	0	0
	55	1	1	0	0	0
	0.36%	0.04%	0.05%	0.00%	0.00%	0.00%
OTHER AGENCY ASSISTANCE		Cases	Cases	Presented for		
Type of Case	Complaints	Opened	Closed	Prosecution	Arrest	Convictions
AGENT	0	0	1	0	0	1
ASSISTANCE	39	38	39	7	41	9
UNLICENSED CONTRACTOR	0	3	0	9	15	8
	39	41	40	16	56	18

	0.25%	1.69%	1.89%	0.96%	3.56%	1.67%
PERSONAL INJURY PROTECTION		Cases	Cases	Presented for		
Type of Case	Complaints	Opened	Closed	Prosecution	Arrest	Convictions
BY ATTORNEY	66	4	5	3	2	2
BY CLAIMANT	2336	148	110	109	89	63
BY PROVIDER	2906	143	138	167	120	73
FICTITIOUS CLAIM OR DAMAGE	1	0	0	0	0	0
FICTITIOUS INSURANCE CARD	308	132	101	75	74	53
ILLEGAL POSSESSION OF ACCIDENT REPORT	3	0	0	0	0	1
JUMP IN	201	64	48	44	34	23
LOST WAGES	18	6	4	4	3	4
PAPER ACCIDENT	50	11	10	33	25	20
PATIENT BROKERING	31	14	16	30	19	11
SOLICITATION	229	41	40	18	10	5
STAGED ACCIDENT	979	165	155	303	266	178
UNLICENSED ACTIVITY	218	15	8	16	9	9
	7346	743	635	802	651	442
	47.56%	30.72%	30.07%	48.02%	41.44%	40.96%
DICK MANAGEMENT						
RISK MANAGEMENT		Cases	Cases	Presented for		
Type of Case	Complaints		Cases Closed	Presented for Prosecution	Arrest	Convictions
	Complaints 0				Arrest 0	
Type of Case	•	Opened	Closed	Prosecution		0
Type of Case	0	Opened 0	Closed 1	Prosecution 0	0	Convictions 0 0 0.00%
Type of Case	0	Opened 0 0	Closed 1	Prosecution 0	0	0
Type of Case GOVERNMENT EMPLOYEE	0	0 0 0 0.04% Cases	1 0.05%	Prosecution 0 0 0.06%	0 0.06%	0 0 0.00%
Type of Case GOVERNMENT EMPLOYEE TITLE FRAUD	0.00%	0 0 0 0.04% Cases	1 0.05% Cases	Prosecution 0 0 0.06% Presented for	0 0.06%	0 0.00% Convictions
Type of Case GOVERNMENT EMPLOYEE TITLE FRAUD Type of Case	0 0.00% Complaints	Opened 0 0 0.04% Cases Opened	Closed 1 1 0.05% Cases Closed	Prosecution 0 0 0.06% Presented for Prosecution	0 0.06% Arrest	0 0.00% Convictions 4
Type of Case GOVERNMENT EMPLOYEE TITLE FRAUD Type of Case HOME	0 0.00% Complaints	Opened 0 0.04% Cases Opened 2	Closed 1 0.05% Cases Closed	Prosecution 0 0.06% Presented for Prosecution 0	0 0.06% Arrest	0 0.00% Convictions 4
Type of Case GOVERNMENT EMPLOYEE TITLE FRAUD Type of Case HOME PROPERTY	0 0.00% Complaints	Opened 0 0.04% Cases Opened 2 0	Closed 1 0.05% Cases Closed 2 0	Prosecution 0 0.06% Presented for Prosecution 0 0	0 0.06% Arrest 1 0	0 0.00% Convictions 4 0
Type of Case GOVERNMENT EMPLOYEE TITLE FRAUD Type of Case HOME PROPERTY	0 0.00% Complaints 3 6 2	Opened 0 0.04% Cases Opened 2 0 1	Closed 1 0.05% Cases Closed 2 0 0	Prosecution 0 0.06% Presented for Prosecution 0 0	0 0.06% Arrest 1 0	0 0.00% Convictions 4 0 0
Type of Case GOVERNMENT EMPLOYEE TITLE FRAUD Type of Case HOME PROPERTY	0 0.00% Complaints 3 6 2	Opened 0 0.04% Cases Opened 2 0 1	Closed 1 0.05% Cases Closed 2 0 0 2	Prosecution 0 0.06% Presented for Prosecution 0 1	0 0.06% Arrest 1 0 1	0 0.00% Convictions 4 0 0
Type of Case GOVERNMENT EMPLOYEE TITLE FRAUD Type of Case HOME PROPERTY VEHICLE	0 0.00% Complaints 3 6 2	Opened 0 0.04% Cases Opened 1 3 0.12% Cases	Closed 1 0.05% Cases Closed 2 0 0 2 0.09%	Prosecution 0 0.06% Presented for Prosecution 0 1 1 0.06%	0 0.06% Arrest 1 0 1 2 0.13%	0 0.00% Convictions 4 0 0 4 0.37%
Type of Case GOVERNMENT EMPLOYEE TITLE FRAUD Type of Case HOME PROPERTY VEHICLE UNAUTHORIZED ENTITIES FRAUD	0 0.00% Complaints 3 6 2 11 0.07%	Opened 0 0.04% Cases Opened 1 3 0.12% Cases	Closed 1 0.05% Cases Closed 2 0 0 2 0.09% Cases	Prosecution 0 0.06% Presented for Prosecution 0 1 1 0.06% Presented for	0 0.06% Arrest 1 0 1 2 0.13%	0 0.00% Convictions 4 0 0 4 0.37%
Type of Case GOVERNMENT EMPLOYEE TITLE FRAUD Type of Case HOME PROPERTY VEHICLE UNAUTHORIZED ENTITIES FRAUD Type of Case	0 0.00% Complaints 3 6 2 11 0.07%	Opened 0 0.04% Cases Opened 1 3 0.12% Cases Opened	Closed 1 0.05% Cases Closed 2 0 0 0 Cases Closed Cases	Prosecution 0 0.06% Presented for Prosecution 0 1 0.06% Presented for 1 Prosecution	0 0.06% Arrest 1 0 1 2 0.13%	0 0.00% Convictions 4 0 0 4 0.37%

PROPERTY/CASUALTY	9	0	0	0	0	0
PROVIDER	0	0	0	0	1	0
VEHICLE	7	0	0	0	0	0
	24	1	2	0	1	1
	0.16%	0.04%	0.09%	0.00%	0.06%	0.09%
VEHICLE FRAUD		Cases	Cases	Presented for		
Type of Case	Complaints	Opened	Closed	Prosecution	Arrest	Convictions
ACCESSORIES	94	22	13	7	7	2
BODY SHOP	148	16	12	4	3	3
BY CLAIMANT	6	1	0	0	0	0
BY PROVIDER	1	0	0	0	0	0
DAMAGE TO VEHICLE	636	68	59	29	29	19
DITCHING	493	49	61	18	18	19
FAILURE TO RETURN (THEFT)	11	2	2	0	0	1
JUMP IN	1	0	0	0	0	0
VEHICLE	0	1	0	0	0	0
	1390	159	147	58	57	44
	9.00%	C F70/	C 0C0/	2.470/	2 (20/	4.000/
	9.00%	6.57%	6.96%	3.47%	3.63%	4.08%
WARRANTY FRAUD	9.00%	Cases	Cases	Presented for	3.03%	4.08%
WARRANTY FRAUD Type of Case	Complaints	Cases				
		Cases	Cases	Presented for		
Type of Case	Complaints	Cases Opened	Cases Closed	Presented for Prosecution	Arrest	Convictions
Type of Case CELL PHONE	Complaints 3	Cases Opened	Cases Closed	Presented for Prosecution	Arrest	Convictions 1 0
Type of Case CELL PHONE HOME	Complaints 3 11	Cases Opened 2 0	Cases Closed 1 0	Presented for Prosecution 4 0	Arrest 4	Convictions 1 0 0
Type of Case CELL PHONE HOME	Complaints 3 11 4	Cases Opened 2 0 0	Cases Closed 1 0 0	Presented for Prosecution 4 0 0	Arrest 4 0	Convictions 1 0 0
Type of Case CELL PHONE HOME	Complaints 3 11 4 18	Cases Opened 2 0 0 2	Cases Closed 1 0 0	Presented for Prosecution 4 0 0 4	Arrest 4 0 4	Convictions 1 0 0 1
Type of Case CELL PHONE HOME VEHICLE	Complaints 3 11 4 18	Cases Opened 2 0 0 2 0.08% Cases	Cases Closed 1 0 1 0 0 1 0.05%	Presented for Prosecution 4 0 0 4 0.24%	Arrest 4 0 4 0 0 4 0.25%	Convictions 1 0 0 1 1 0.09%
Type of Case CELL PHONE HOME VEHICLE WORKERS' COMPENSATION	Complaints 3 11 4 18 0.12%	Cases Opened 2 0 0 2 0.08% Cases	Cases Closed 1 0 0 1 0.05% Cases	Presented for Prosecution 4 0 4 0 Presented for	Arrest 4 0 4 0 0 4 0.25%	Convictions 1 0 0 1 1 0.09%
Type of Case CELL PHONE HOME VEHICLE WORKERS' COMPENSATION Type of Case	Complaints 3 11 4 18 0.12% Complaints	Cases Opened 2 0 0 2 0.08% Cases Opened	Cases Closed 1 0 0 1 0.05% Cases Closed	Presented for Prosecution 4 0 4 0.24% Presented for Prosecution	Arrest 4 0 0 4 0.25% Arrest	Convictions 1 0 0 1 0.09% Convictions
Type of Case CELL PHONE HOME VEHICLE WORKERS' COMPENSATION Type of Case AGENT PREMIUM	Complaints 3 11 4 18 0.12% Complaints	Cases Opened 2 0 0 2 0.08% Cases Opened	Cases Closed 1 0 0 1 0.05% Cases Closed	Presented for Prosecution 4 0 0 4 0.24% Presented for Prosecution 1	Arrest 4 0 0 4 0.25% Arrest	Convictions 1 0 0 1 0.09% Convictions
Type of Case CELL PHONE HOME VEHICLE WORKERS' COMPENSATION Type of Case AGENT PREMIUM BY ATTORNEY	Complaints 3 11 4 18 0.12% Complaints 2 2	Cases Opened 2 0 0 2 0.08% Cases Opened 2 0	Cases Closed 1 0 0 1 0.05% Cases Closed 3 1	Presented for Prosecution 4 0 0 4 0.24% Presented for Prosecution 1 0	Arrest 4 0 0 4 0.25% Arrest 1 0	Convictions 1 0 0 1 0.09% Convictions 0 0
Type of Case CELL PHONE HOME VEHICLE WORKERS' COMPENSATION Type of Case AGENT PREMIUM BY ATTORNEY BY EMPLOYEE CLAIMANT	Complaints 3 11 4 18 0.12% Complaints 2 2 590	Cases Opened 2 0 0 2 0.08% Cases Opened 2 0	Cases Closed 1 0 0 1 0.05% Cases Closed 3 1 196	Presented for Prosecution 4 0 0 4 0.24% Presented for Prosecution 1 0 60	Arrest 4 0 0 4 0.25% Arrest 1 0 48	Convictions 1 0 0 1 0.09% Convictions 0 48
Type of Case CELL PHONE HOME VEHICLE WORKERS' COMPENSATION Type of Case AGENT PREMIUM BY ATTORNEY BY EMPLOYEE CLAIMANT BY EMPLOYER	Complaints 3 11 4 18 0.12% Complaints 2 2 2 590 84	Cases Opened 2 0 0 2 0.08% Cases Opened 2 0 191 39	Cases Closed 1 0 0 1 0.05% Cases Closed 3 1 196 29	Presented for Prosecution 4 0 0 4 0.24% Presented for Prosecution 1 0 60 23	Arrest 4 0 0 4 0.25% Arrest 1 0 48 17	Convictions 1 0 0 1 0.09% Convictions 0 48 7
Type of Case CELL PHONE HOME VEHICLE WORKERS' COMPENSATION Type of Case AGENT PREMIUM BY ATTORNEY BY EMPLOYEE CLAIMANT BY EMPLOYER BY PROVIDER	Complaints 3 11 4 18 0.12% Complaints 2 2 590 84 14	Cases Opened 2 0 0 2 0.08% Cases Opened 2 0 191 39 2	Cases Closed 1 0 0 1 0.05% Cases Closed 3 1 196 29 0	Presented for Prosecution 4 0 0 4 0.24% Presented for Prosecution 1 0 60 23 0	Arrest 4 0 0 4 0.25% Arrest 1 0 48 17 0	Convictions 1 0 0 1 0.09% Convictions 0 48 7 0

FICTITIOUS CERTIFICATE OF EXEMPTION	3	0	2	1	0	1
FICTITIOUS CERTIFICATE OF INSURANCE	36	26	24	17	8	9
ID THEFT OF NUMBER OR NAME	433	291	215	147	154	97
LEASING COMPANY	4	1	1	0	0	0
MONEY SERVICE BUSINESS	0	13	1	6	3	0
UNLICENSED CONTRACTOR	0	1	0	1	1	0
VIOLATION OF STOP WORK ORDER	194	65	70	45	42	25
WORKING WITHOUT COVERAGE	233	214	134	134	114	63
	1733	891	704	475	418	259
	11.22%	36.79%	33.33%	28.38%	26.54%	24.00%
Grand Total	15447	2419	2112	1670	1571	1079
10/18/2013 4:30:53 PM						Page 1 of 1